Common Trawl Fauna in the Chukchi and Beaufort seas

Mollusca

Disclaimer:

This is not a complete guide to the trawl fauna of the Pacific Arctic. There are many other species that are not presented in this guide. Most identifications of the depicted organisms have been verified by a variety of taxonomic experts but small taxonomic features may not be clearly visible in the images and could lead to confusion with similar taxa. As such, it is recommended that identification of new collections may be aided by this guide but that final identifications should be confirmed on vouchers by taxonomic experts.

Katrin Iken, College of Fisheries and Ocean Sciences, University of Alaska Fairbanks, USA (contact: kbiken@Alaska.edu)

Bodil Bluhm, UiT The Arctic University of Norway



Yoldia hyperborea





Megayoldia thraciaeformis



1 cm

Nuculana radiata

Shell relatively smooth



Nuculana pernula

1 cm


Strong shell ribbing

Ennucula tenuis





Serripes groenlandicus



ununun

Shell as wide as high (arrows) Stronger hinge teeth Color is <u>NOT</u> a good indicator to distinguish from *S. laperousii*

Serripes laperousii








Shell: Wider than high Weak hinge teeth

Cyclocardia ventricosa





"Hairs" along shell

Cyclocardia crebricostata





Crassicardia crassidens



Ciliatocardium ciliatum





Keenocardium californiense



Macoma calcarea



Often with blackened periostracum at lower shell edge

Macoma moesta

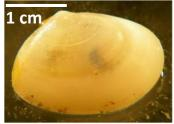


More rounded than *M. calcarea*

Macoma cf brota



Macoma torelli




Tellina lutea



Relatively thin shell

Astarte borealis

Mollusca: Bivalvia




Flat shell, esp. larger individuals Can be large Large individuals dark brown, velvety feel



Typically chipped umbo Thick shell Rounded body (width)


Astarte montagui





Characteristic bend next to one side of umbo (arrow) Golden brown color Clear ribbing

Thyasira flexuosa



Roundish, white distinct indentation on one side of the shell

Chlamys islandica




Mostly an Atlantic species

Chlamys behringiana



Similipecten greenlandicus





Extremely brittle, transparent shells Common in the Beaufort Sea, often very common where they occur

Mya truncata





Periostracum covers siphon Shell gapes at siphon opening

Cuspidaria beringensis



Radial ribs

Cuspidaria glacialis





Musculus niger

Mollusca: Bivalvia



<u>ได้พี่นอนในแล้วแล้วแล้วแล้วแล้วแล้วแล้วแล้วเลือก</u>ร้างและเป็น










Musculus discors





Umbo distinctly elevated above shell edge

Hiatella arctica





Row of spines on older shells (arrow)

Liocyma fluctuosa



Lyonsia arenosa



Thick shell Concentric rings distinct Chalk-white to gray



Thick shell Radial striations Pieces of brown periostracum common

Bathyarca glacialis



Pandora glacialis







One valve side very flat Other valve bulging

Portlandia arctica

Mollusca: Bivalvia






Thracia septentrionalis







Neaeromya compressa



Pododesmus macroschisma









Periploma aleuticum





Distinct shell indentation (arrow)



Mollusca: Polyplacophora

Amicula vestita



Hairy periostracum, light brown color



Stenosemus albus







Admete viridula No operculum



Distinct reticulate pattern, upper whirls slightly ridged





Admete solida

0.5 cm

No operculum



No strong reticulate pattern Shell more solid (thicker) and larger than in *A. viridula* Deep umbillical





Anomalisipho martensi (previously: A. conulus)





Spiral markings (arrow) Dark brown shell with white shell inside

Anomalisipho verkruezeni (previous name Colus verkruezeni)



Siphon a more bent than in *A. conulus* (arrow) Smaller than *A. conulus*

Latisipho hypolispus




Smooth shell (compare to Anomalisipho)

Can be light-colored



Boreotrophon clathratus





With a bit of a spine on the ridge, at the height of the shoulder (arrow)



Boreotrophon truncatus



No spine on ridge, smooth ridge



Boreotrophon cymatus



Boreoscala greenlandica



Nodulotrophon coronatus







Beringius behringi







The canal in *Beringius* is broader and straight compared to *Neptunea*

Axial sculptures are in the form of broad low folds

Mostly a pale pink, striped color

Beringius stimpsoni




Neptunea heros



Prominent blunt "spines" along spiral sculpture Diffuse axial sculptures Can be very large

Neptunea communis





Prominent spiral sculptures

No distinct axial sculpture

Neptunea spp. (multiple other species)









Plicifusus kroeyeri



Pyrulofusus deformis



Spiral curves left – only left spiral gastropod !



Pyrulofusus sp.



Volutopsius middendorffi



Volutopsius fragilis



Volutopsius norwegicus



All Buccinum

operculum with centroid rings



Buccinum glaciale







Cone-shape Thin spiral sculptures on lower whorls

Buccinum angulosum



Can be confused with *B. glaciale*

B. angulosum is more angular with more distinct knoblike structures at the change of plane angles.

Shell opening more distinctly angular

Mollusca: Gastropoda

Buccinum polare



Common species, often occurs with multiple size classes in a catch

Buccinum beringense



B. beringense resembles B. glaciale, but:

Stronger spiral sculpture

Wider body

Knob-like at juncture with axial folds and spiral rib at shoulder

Buccinum scalariforme



Narrow axial folds are more straight (compare to *B. plectrum*) Axial folds extend over the entire whorl Mostly reddish-pink color

Buccinum solenum



Buccinum plectrum



Tall spire Prominent sinuous axial folds Spiral sculpture relatively widely and evenly spaced



Buccinum tenellum



Buccinum ciliatum



Pale to dark brown periostracum with axial lines of fine hairs

Buccinum hydrophanum



Colus sabini







Large, thinshelled *Colus*

Widely spaced, fine, thread-like spiral sculptures

Especially common in Beaufort Sea

Colus pubescens

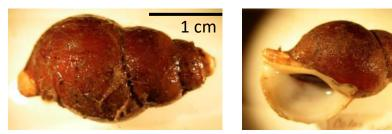






Large shell with even spiral ribs Distinctive hairy periostracum

Colus aphelus



Colus togatus





Colus jeffreysianus

Mollusca: Gastropoda



Smooth, light-brown shell

Aulacofusus brevicauda (formerly Colus spitzbergensis and Neptunea brevicauda)



Fine, spiral sculptures Often brown color (but can be light)




Clinopegma magnum





Velvety periostracum Very large last whorl, rounded shell shape





Neoiphinoe coronata



Dense hairy fringe along the shoulder of each whorl

Neoiphinoe kroeyeri




Ariadnaria borealis




Hairy fringe along whorl shoulder but uneven Some axial structure Very wide shell opening

Trichotropis bicarinata



Hair tufts scattered, similar to *Ariadnaria borealis* No axial structures, rather some spiral ridges Regular-sized shell opening (compared to *A. borealis*)

Trichotropis cancellata



Cryptonatica affinis

(previously Natica clausa)



Calcareous operculum (hard) Mostly brown shell





Euspira pallida (previously Lunatia pallida)



Translucent , proteinaceous operculum (flexible) Often lighter-colored shell than *C. affinis*

Tachyrhynchus erosus





Shell typically rusty-brown, Can be yellowish Can be eroded and rounded



Curtitoma decussata



Axial ridges in a wavy fashion across each whorl; small species

Curtitoma novajasemljensis



Axial structures straight; small species

Curtitoma violacea





Axial and spiral structures slightly elevated Gives shell a checkered appearance

Granotoma albrechti







Obesotoma tenuilirata





Upper whorls small Lowest whorl large and elongated Axial structures straight

Obesotoma laevigata



Upper whorls small Shell smooth, brown color



Obesotoma sp





Oenopota elegans






Tall, pointy spiral, shell mostly smooth, white color

[Another species: *Oenopota pyramidales,* is also white and tall spiral but also with distinctive spiral sculpture – no picture]

Oenopota harpa




Oenopota impressa




Oenopota pingelli



Astyris rosacea



Iphionopsis sp.



Propebela arctica






Small upper whorls Axial structures, rounded shoulders

Propebela nobilis


(sometimes also referred to as Oenopota nobilis)





Strong axial structures, shoulders with distinct edge

Mohnia sp.



Top of shell often eroded, blunt tip



Retifusus roseus



Fine spiral structures

Epheria crassior



Shell very soft (flexible) and thin



Solariella obscura

Mollusca: Gastropoda








Faint axial sculptures in addition to prominent spiral Umbilicus open, deep Shell white to pearl color

Margarites costalis



Spiral sculptures only Umbilicus more narrow than in *S. obscura* Shell white to pearl color Can get quite large

Margarites helicinus (previously M. beringensis)



Shell smooth No prominent sculpture Shell pink and blueish hues

Margarites groenlandicus






Can be confused with S. obscura b/c of deep, open umbilicus Lacks axial structures Tan-colored shell

Velutina velutina

Mollusca: Gastropoda






Covered with periostracum





Periostracum can have distinct hairs in "rows"

Limneria undata

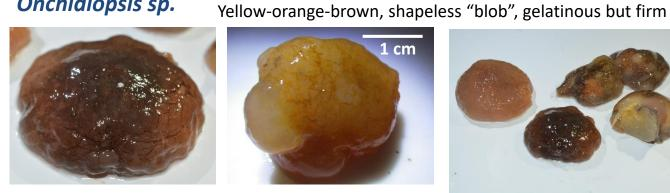


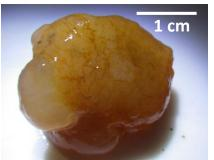
Not covered by periostracum, smooth shell





Onchidiopsis sp.







Lepeta caeca



Puncturella noachina



Slit-like opening at top of shell



Order: Cephalaspidea

Mollusca: Gastropoda

Cylichna alba



Top and bottom end of shell blunt Shell opening along entire shell length Brown color





Cylichnoides occultus



Shell with pointed ends Shell mostly white to tan

Philine sp.



Internal shell

Dendronotus frondosus





Dendronotus sp.

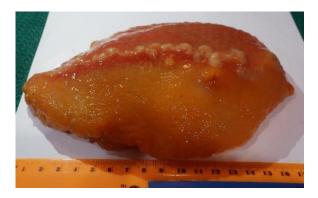






Tritonia sp.





Coryphella sp






Flabellina sp



Calycidoris geuntheri







Mostly yellow in color but can also be grey

Adalaria proxima



White with papillae

Mollusca: Scaphopoda

Siphonodentalium lobatum

cm 8 9 10 11 12





Chaetoderma

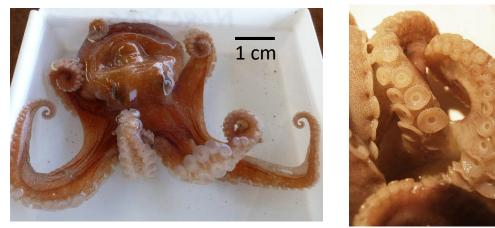


Mollusca: Aplacophora

Worm-shaped "Furry" skin

Mollusca: Cephalopoda

Benthoctopus sibiricus



Benthoctopus sibiricus has relatively longer and thicker arms than in *Bathypolypus arcticus* and the <u>suckers are unequal in size</u>, especially in males, with much larger suckers on the thickest part of the arms than elsewhere.

Bathypolypus arcticus





Bathypolypus arcticus

suckers are relatively small and do not vary much in size along the arms

Mollusca: Cephalopoda

Rossia sp



Cirroteuthis muelleri



Squid

